









A Plan to Save \checkmark \$500K* fuel / year \checkmark 1519 tons CO2e / year Improve Air Quality Reduce Asthma Threat *



The Children's Clean Air Network Estimate based on industry research, preliminary fleet numbers.

WHO:

Canada's leading green fleet organization + Canada's Leading IDLE-FREE Campaign.

WHAT: Build HRM IDLE-FREE Culture over three years.

HOW:

Driver training, measure / promote results. Fuel savings pays for program.

ESTIMATED ROI: See resources.













HRM Fleet can lead Canada. **Reduce IDLE-Time** Measure results Inspire // EAD subles to save much more



<u>Current Situation, Halifax Policy</u>


- HRM has IDLING policies it doesn't follow = **\$500 thousand fuel exhaust,** annually (conservative estimate).
- The public: 500,000 NS vehicles, can save \$Millions more.
- Our schools, rinks, libraries, hospitals: **IDLING Hot Zones.**
- HRM: The public will follow your lead.















2010: NYC Covered in 54 Metric Tons of CO2



1. In-depth interview.

2. White paper.



The Children's Clean Air Network

2

Lung Association of Nova Scotia:

Highest rates in Canada. One in five kids. Leading reason kids hospitalized, miss school. Vehicle emissions: leading trigger for attacks.



Doctors Media Release Clean Air Day 2013





40 years of bylaws, campaigns, across North America.

How effective? Look around.







The TWO REASONS WE IDLE (lt's not intentional)







#1. We're not
 thinking
 about it.

#2. Acting On poor information.





Car guy Al MacPhee MacPhee Ford Past Chair - CADA

Jacob

OUR KIDS

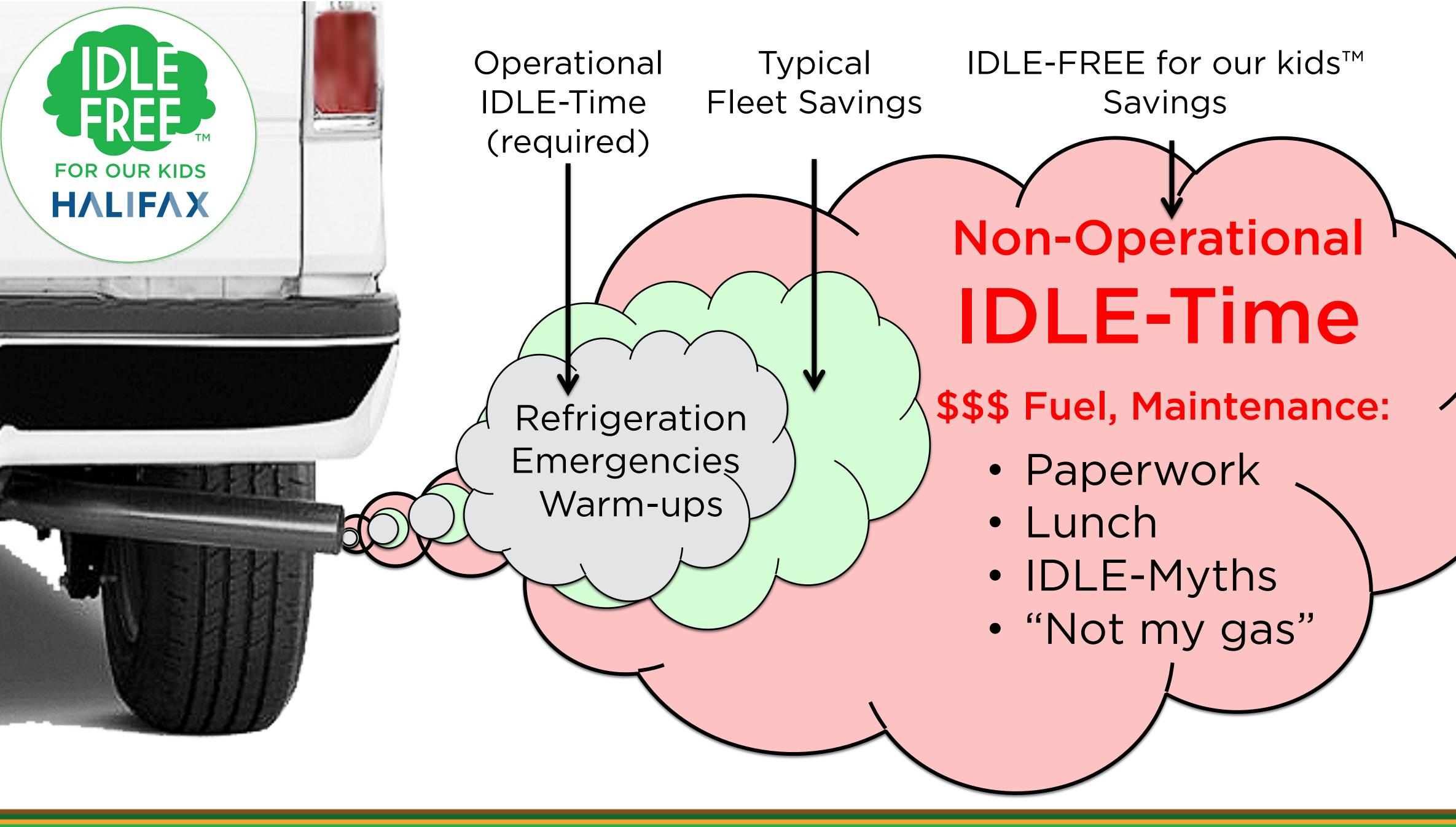
Noah

Why 80% buy-in: Kids & Car Guys.

They clear the air on IDLE-myths


3. Need long warm-ups





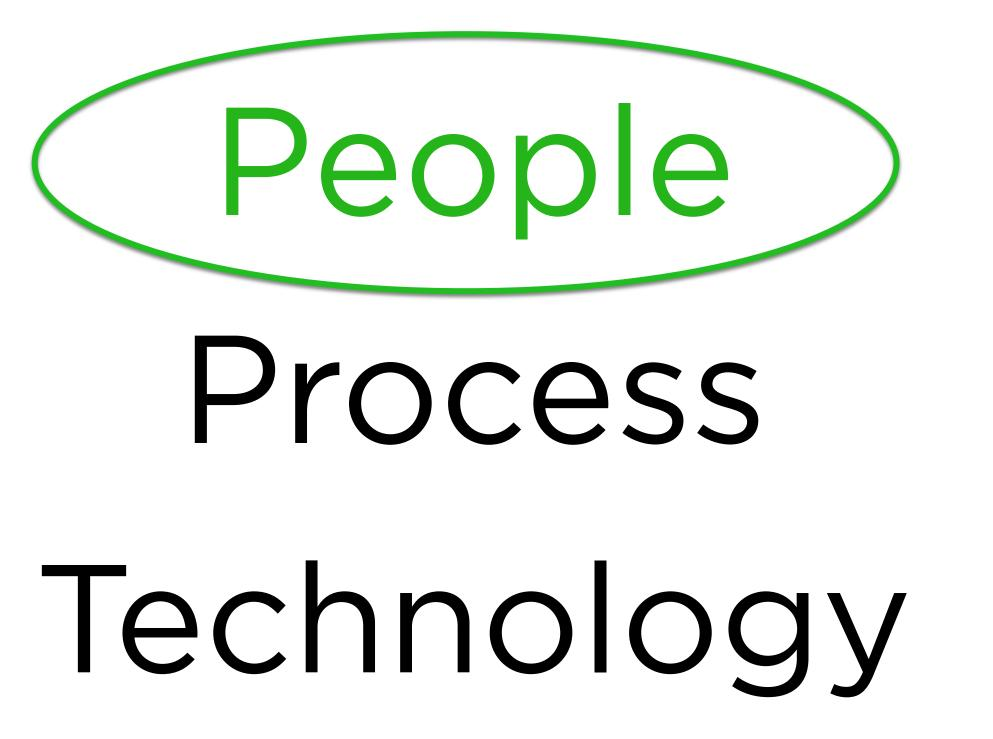








Building IDLE-FREE culture: Most challenging change element?







*IDLE-FREE HRP - 2008 (via HRP) *HRM SEMO Report Aug. 2011



The Children's Clean Air Network The leading *recommendation for addressing IDLE-Time short-term:

> 1. Education 2. Technology Hybrids / electrics? Driverless cars?



Flip the emotional light switch.







The Children's **Clean Air Network**

SEE: AUDIENCES FLIP.



From WON'T to WANT. Reduced IDLE-Time 40% in four months. SEE case study.



The Children's **Clean Air Network**

National Clean Air Day 2015 Port of Halifax.









Employees / Public **Personal Vehicles** 10 min / day \$200 / year 1,000 employees \$200,000 / yr. 250 tons CO2 / yr.

Bill VanGorder

Past Chair <u>CARP Nova Scotia</u>; CARP National Board of Directors

100 Men Who Give A Damn Serving Seniors Alliance

President & CEO Lung Association of Nova Scotia

Director Atlantic, YMCA Canada

HRM: The public will follow your lead!









#1 SUCCESS FACTOR

Management commitment.

80% drivers buy-in.



The Choice

Spend \$\$\$ A) Exhaust B) Eddoaton



Can HRM lead on CLIMATE ACTION if we won't educate our drivers?



GOGreen. There's an agency for that.

Thank You



The Children's Clean Air Network

FOR OUR KIDS

ΗΛLIFΛΧ







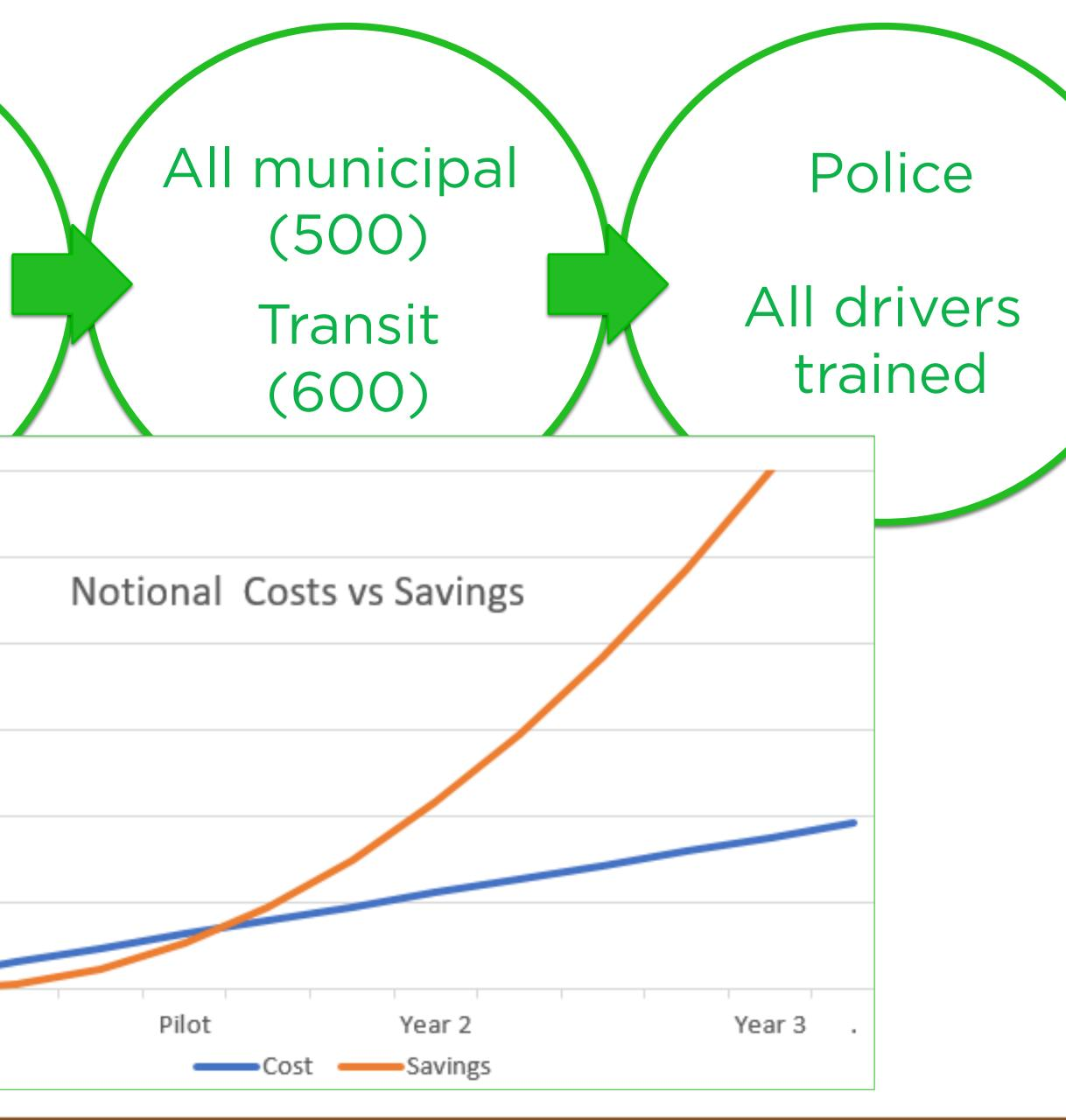
Resources

Three Year Vision E3 Fleet Review Pilot (100) Next Group

GOAL:

Always saving HRM \$ from fuel & maintenance expense.









HRM Transportation Mar. 23, 2017 (private link)



The Children's Clean Air Network

A Plan to Save

✓ \$500K* fuel / year
✓ Maintenance costs
✓ 1519 tons CO2e / year
✓ Improve Air Quality

*Estimate based on industry research, preliminary fleet numbers.







WH0'S DEVELOPED THS



Leading Green Fleet Org **IDLE-FREE Campaign** ÷



Non-Profit

- Analyze HRM Fleet
- **Measure fuel/CO2 savings**
- Certify Results



The Children's **Clean Air Network**





Non-Profit For-Profit

- **IDLE-FREE Training**
- Branding
- Public Relations





- E3 modeled after and referred to as the **transportation equivalent** to LEED* for buildings
- A not-for-profit, membership-based program
- Provides business tools to members; features E3 Fleet Review
- A Green Fleet Rating system
- Bronze, silver, gold and platinum levels, points-based and verified by independent auditor



* LEED=Leaders in Energy Efficient Design





| City of Camrose, Alta. | |
|--|-----------|
| Canadian Springs Wate | er Co. |
| Capital Regional Distric | t . |
| Emterra | |
| Regional Municipality or | f Halton |
| City of Kitchener | |
| Town of Lakeshore | • |
| Township of Langley | |
| London Hydro Inc. | |
| City of London | |
| City of Merritt | |
| City of Nanaimo | |
| Town of New Tecumset | h . |
| Greater Toronto Airport | Authority |
| (GTAA) | , , |
| Seaboard Transport | • |
| Victoria BC | • |
| Cambridge ON | • |
| | |

Go**Green.**

- Niagara Region Paradise Islands Foods Inc.
- Regional Municipality of York
- SLH Transport
- City of Revelstoke
- City of Richmond
- District of Saanich, BC
- HM Transport
- County of Simcoe
- City of Spruce Grove
- The Corporation of the City of New Westminster
- Thompson Rivers University
- UBC Building Operations
- Vancouver Airport Authority (YVR)
- Corporation of the City of Victoria
- Fortis BC
- Windsor ON







٠

- Newsletter
- Calculators
- Business tools
- BMPs
- Networking
- Personal ٠ support and advice
- Visual ٠ identification with recognized green brand

- Fleet baseline GHG & costs, service levels assessment

- Helps fleet managers demonstrate business case
- for fleet modernization
- KPI's, performance mgmt.
- Highlights exception
- Peer benchmarking
- Modeling & scenarios
- Strategies/ recommendations



The Children's **Clean Air Network**

- Recognizes fleets publically for green accomplishment

E3 fleet

Green

Rating

Bronze, Silver, Gold and Platinum levels of achievement



2. E3 Fleet Review







- A fleet manager's decision support tool
- Enables modeling of "what-if?" scenarios based on historical operating data
- Assesses baseline financial and environmental performance
- Forecasts future results of green planning
- Helps fleet managers evaluate their asset management options objectively - ahead of actual implementation









- ٠ years
- ٠ across the country
- ٠



Some fleets have E3 Fleet Review **completed annually** in order to map their progress year over year – some for five consecutive

Since 2006, Fleet Reviews completed for well more than **100 fleets**

E3 Fleet Reviews have a 100% satisfaction rate to date





- Executive Summary
- Three-level Fleet Review reports
- Carbon and financial baseline
- Capital plan
- Exception Report
- Recommendations
- Fleet Managers Guide

| Colorane 1911 1011 Bit Geno Tompon Provid Calenda Bit Status Calendaria Elandi Colora Calendaria Elandi Colora La La Teles Calento | |
|--|---|
| States das las programs de sete che sus propriers des 12 Prime Revenue de tatos se inspecting para libera atama galitacimana. Gui serem statistica para appagoi de sete che sus programs des la escondanza de la condición de la con | |
| του εντατάτει μαλαγώρι που του του που που του του του του του του του του του τ | |
| ORIGINAL SIGNED | |
| Binancipality of the statement of the st | ũ |
| en auführung - sein auführ | |

GOGreen. The Children's Clean Air Network

E3 Peer Benchmarking (example)

Key Performance Indicator (averages)

Fleet Age (total fleet)

Utilization (kilometres, per unit)

Median Fuel Efficiency (total fleet)

Operating cost (cost per km/unit)

Maintenance Ratio (PM: Reactive)

Availability (uptime)

Area covered per vehicle (km²)

Constituents served per vehicle

GHG Intensity (kg/km)



The Children's Clean Air Network

| Urban | Rural | |
|--------|--------|--|
| 5.7 | 5 | |
| 15,532 | 26,707 | |
| 29.9 | 32 | |
| \$2.13 | \$1.53 | |
| .50 | .45 | |
| 96.6% | 93.9% | |
| 788 | 3,090 | |
| 881 | 1,123 | |
| .83 | .88 | |
| | | |

OHI POLICE

The E3 Fleet Program

- MembershipFleet Review
- Fleet Rating

<u>Slideshare</u>



The Children's <u>Clean Air Netw</u>ork



IDLE-FREE CASE STUDIES



Ambassatours Gray Line



The Children's Clean Air Network



Port of Halifax



What We Do.



The Children's **Clean Air Network**

Resources



Why 80% Buy.

<u>The Story</u> <u>Behind</u> <u>the Leading</u> <u>IDLE-FREE</u> <u>Campaign</u>



