



Table of contents

Message from the Mayor	4
Executive summary	5
How we got here Why the municipality Asking the right questions	6
Purpose of the strategy	7
Guiding principles and assumptions	8
The Vision / The Mission	9
Spectrum of action and intervention	10
Risk factors:	11
Protective factors:	12
Safety promotion tactics	13
Priorities, Objectives and Actions	14
Strategic priorities	15
Accountability and capacity to act	16
Municipal roles	17
Priority Outcome Teams Key Stakeholders Indicators of success	18

BUILD RESIDENT RESILIENCE 1.1 Connect residents to quality jobs 1.2 Help children and youth succeed at school 1.3 Improve residents' mental health 1.4 Build child and youth resilience	20
ENSURE SAFE PLACES 2.1 Preserve and grow the supply of affordable and emergency housing 2.2 Enhance access to arts, culture, recreation and natural assets 2.3 Improve mobility so that people can learn, play and work more effectively 2.4 Make places and spaces safe and beautiful	24
3.1 Support residents in parenting and mentorship 3.2 Improve access to healthy, affordable food 3.3 Make programs, services and facilities more inclusive 3.4 Enhance community cohesion and engagement	28
PREVENT AND REDUCE CRIME 4.1 Decrease violent crime and criminal involvement 4.2 Divert and reintegrate offenders 4.3 Reduce the availability and harmful use of alcohol and drugs 4.4 Decrease inter-personal violence, abuse and neglect	32
Endnotes	36
Acknowledgments	38







On behalf of Regional Council, I am pleased to present Halifax Regional Municipality's new Public Safety Strategy, 2018-2022.

This comprehensive strategy represents a range of public and professional input on the many factors that contribute to safety and a sense of personal well-being within the more than 200 communities that make up our municipality.


The culmination of many months of dedicated work by Halifax's Public Safety Office and others, the strategy has at its foundation four strategic priorities: Crime prevention and reduction, strengthening communities, resident resilience, and ensuring safe places.

While the strategy speaks to the root causes of crime and the pressing need to address these determinants in a sustained way, it also contains recommendations for specific action to make our municipality safer.

The success of this strategy will be measured not simply against crime statistics, but in the ability of people of all backgrounds and from all neighbourhoods to partake freely in our shared community.

I would like to thank the Public Safety Office, staff throughout our municipality who lent their knowledge and expertise, and the many other wise voices that are reflected in this strategy.

The adoption of this strategy will help us build a safer, more resilient and more liveable Halifax Regional Municipality.



Executive summary

The Office of Public Safety was created to support the municipality in developing and implementing a strategic framework – weaving public safety practices and principles into policies, business plans, performance expectations, programs and services. Building the public safety framework began with a comprehensive review of safety promotion and crime prevention best practices. Our 11 guiding principles and assumptions grew out this review and became the backbone for the strategy.

From the early on, it was clear that the approach needed to be comprehensive, collaborative and upstream oriented. The strategy's four stages of intervention acknowledge that while reacting in the moment is critical to limit harm, real success will come in preventing harm from happening in the first place.

While the strategy addresses crime reduction, the strategy's safety lens is broader than crime. Public safety includes not only feeling safe and secure, but also being able to safely take part in community life and enjoy municipal programs and services.

The strategy is informed by a rich history of research into root causes of crime. It focuses on reducing risk factors and promoting protective factors linked to criminality and victimization (including education, employment, income, housing, food security, mental health, parenting and early childhood development).

We have chosen to concentrate our efforts where the municipality has both the authority and capacity to act. The strategy's 16 objectives and 76 actions relate to aspects of residents' lives that the municipality can impact in a meaningful way. In some cases, the strategy reaches into spheres where the

municipality plays a minor role – doing so when the risk and protective factors involved were too important to be ignored.

Effective public safety promotion involves a multi-sectoral approach and the involvement of not only other levels of government, but the corporate sector, the non-profit sector and communities. While the strategy identifies municipal leads, it also identifies key stakeholders. A collaborative and coordinated tact is needed, especially in those spheres where the municipality does not have a service delivery or regulatory role to play. The strategy identifies four strategic priorities, as follows:



BUILD RESIDENT RESILIENCE:

Help people to reduce their sense of isolation, build resilience and improve their quality of life.



ENSURE SAFE PLACES: Reduce the opportunities for crime and social disorder at places where people live, work and play.



STRENGTHEN COMMUNITIES: Increase local participation and social interaction, and develop ways to deal with conflict in non-violent ways.



PREVENT AND REDUCE CRIME: Protect citizens, organizations, and institutions against threats to their well-being and prosperity.

Informed, committed leadership, shared responsibility and individual accountability are essential to our public safety efforts. Effectiveness will depend on employees fulfilling their roles, and the municipality's leadership (staff, council and mayor) providing guidance, resources and support.

How we got here

In response to concerns that violent crime in Halifax was escalating, the Mayor's Roundtable on Violence was created in 2006. In 2008, Council received a consultant report that identified and analyzed patterns of violence and tabled recommended actions to improve public safety in Halifax¹. Following that report, Halifax created a Public Safety Office and developed a public safety strategic plan². In 2014, Council received a follow-up consultant report that provided an analysis of local data on violence and public safety, reviewed progress made and identified persisting and emerging public safety issues³. In response to that report, work on a renewed public safety strategy began.

Why the municipality

Crime and public safety are challenges confronting all Canadian municipalities. The traditional approach of responding to those challenges through policing and criminal justice is gradually being complemented by a larger notion of community safety that calls for a diversity of preventive initiatives, the mobilization of local stakeholders and public engagement. This reflects the complexities of the nature and causes of crime and insecurity as well as their links with other global challenges related to the social and economic development and the management of urban centres.

Municipalities are the level of government closest to neighbourhoods, communities and citizens. They provide many direct services and programmes that enhance community safety, from community policing to safe urban design and support for vulnerable groups. They are in a strategic position to mobilize local stakeholders, to ensure coordination of crime prevention efforts and to interface in that regard with other levels of government. In that perspective, local authorities are called to play a key role in fostering an integrated approach to reduce and prevent crime and insecurity.

Asking the right questions

As we developed the public safety strategy, it was important to ask the following questions:

- What situation do we wish to change?
- · What are the main aspects of this problem?
- · What are its causes?
- What should our objectives be?
- · What action should we take?
- How do we measure whether we have achieved the objectives set?





We owe our children — the most vulnerable citizens in any society — a life free from violence and fear.

~ Nelson Mandela

Purpose of the strategy

Halifax's public safety strategy will guide the development and implementation of results focused, evidence-based strategic initiatives. Its purpose is to support the mayor, city councillors, and the managers of municipal services, in their efforts to provide a safe and secure environment for residents. More specifically, the strategic framework is intended to:

- Promote a better understanding of the nature and causes of crime and insecurity.
- Support a coordinated approach to addressing public safety (including new and emerging problems).
- Encourage an improved level of stakeholder collaboration.
- Advance principles of good practice in prevention and intervention.
- Foster increased commitment to safety promotion at all levels of government and across sectors.
- Guide the allocation of municipal resources to achieve the greatest impact.



We know public safety is measured not simply by the absence of crime, but also by the presence of fairness and justice.

~ Ronald L. Davis



Guiding principles and assumptions

Halifax's Public Safety Strategy is guided by a vision of a safe city where we collectively create, and continually improve upon, the conditions that enable all of us to enjoy the highest level of safety and security possible. Several guiding principles and assumptions have shaped the development of the strategy and will continue to guide the work as it moves forward.

Holistic understanding of public safety: The social determinants of health form the building blocks of healthy, liveable, safe cities.

Proactive and upstream oriented: Our approach to public safety must be grounded in upstream thinking and prevention needs to be given priority.

Safety and well-being for all: A "for all" lens will help ensure that we pursue initiatives that are inclusive and focused on those most vulnerable to trauma and victimization.

Safe environments: All people have the right to live in a safe environment, secure from threats to their personal safety and well-being.

Respond promptly to acute crises: We must be prepared to immediately respond to urgent incidents to stop harms, minimize victimization and hold individuals responsible.

Adapt to emerging trends: As the public safety landscape changes, we must adapt and evolve our responses to new and emerging public safety threats.

Resiliency is key: Public safety increases when we enhance the capacity of individuals, communities and organizations to survive and become more resilient.

Monitor, evaluate and communicate: We need to track metrics to assess our progress, make changes based on evaluation, and communicate the results.

Public safety is everyone's business: Safety and security must involve the broader public, private and civil sectors, and include meaningful involvement of those most affected.

Evidence based action and investment:

Priority will go to investments and actions that are grounded in evidence, realize value for our efforts, and move us toward meeting our targets.

Enable collective impact: Our efforts need to be collaborative and coordinated – both among municipal business units and with external partners.





An ounce of prevention is worth a pound of cure



~ Benjamin Franklin

THE VISION

Communities where everyone is safe to live, work, learn and play.

THE MISSION

To implement collaborative and holistic approaches that advance public safety for all.

Spectrum of action and intervention

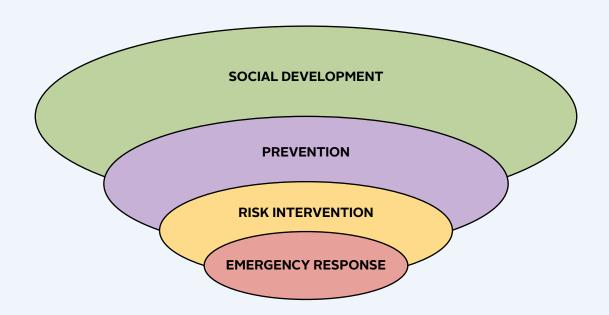
Halifax's public safety framework incorporates four stages of action to reduce crime, increase individual and community resilience and improve community safety⁵. The intent is to prevent harm and victimization, whether the risk is faced by a person, a family, or a neighbourhood. The strategy takes a holistic and upstream-focused approach that seeks to reduce risk factors and increase protective factors. Our strategic actions incorporate situational prevention, general prevention and targeted prevention tactics to promote public safety.

SOCIAL DEVELOPMENT: Intervening to reduce risk factors and/or enhance protective factors in the general population.

PREVENTION: Identifying at-risk individuals or communities and intervening to reduce risk factors and/or enhance protective factors.

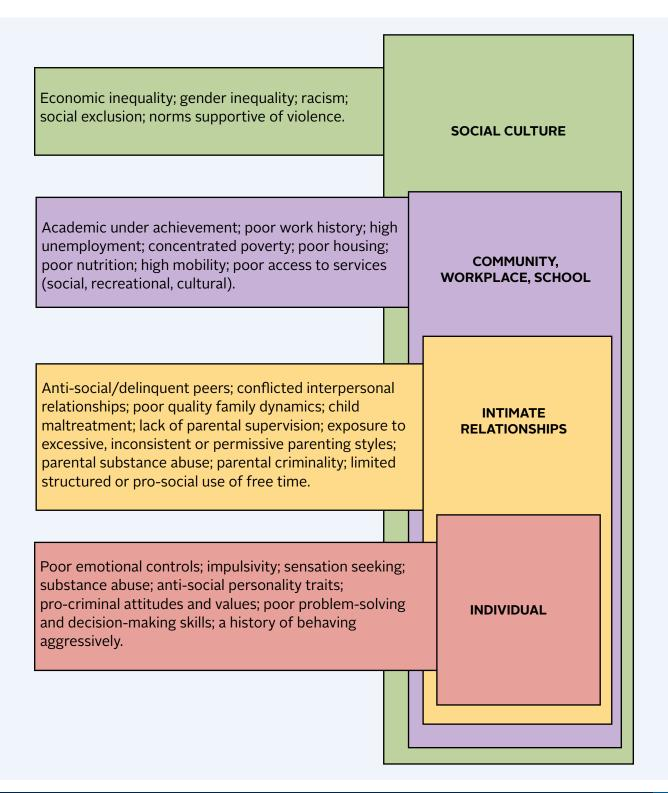
RISK INTERVENTION: Responding to acutely elevated risk situations to mitigate harm and decrease the likelihood of (re)victimization.

EMERGENCY RESPONSE: Immediate response to urgent incidents to stop harms, minimize victimization and hold individuals responsible.



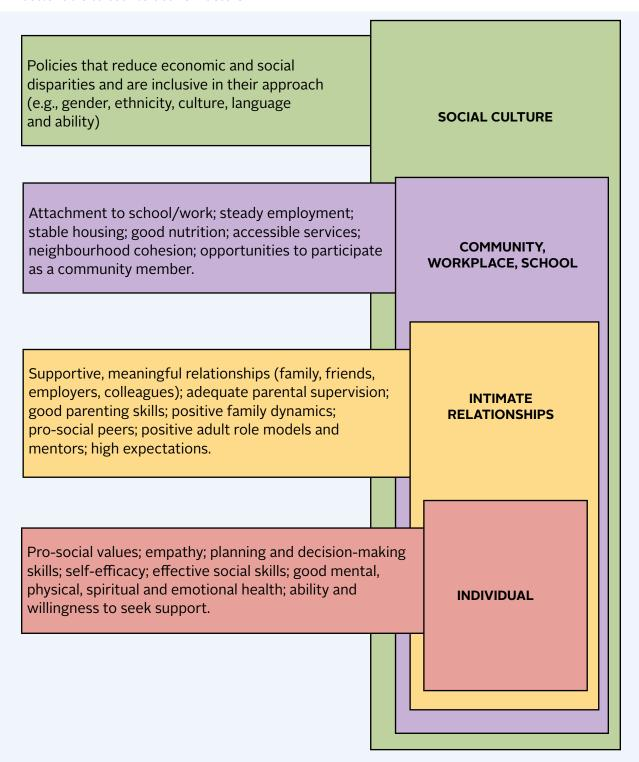
Risk factors

Negative influences or circumstances in the lives of individuals, groups of persons, or communities. These may increase the presence of crime, victimization and/or fear of crime in each community and may also increase the likelihood that individuals engage in crime and/or become victims⁶.



Protective factors

Positive influences or circumstances that can improve the lives of individuals or the safety of a community. These may decrease the likelihood that individuals engage in crime and/or become victims. Building on existing protective factors makes individuals and communities stronger and better able to counteract risk factors⁷.



Safety promotion tactics

General prevention

General prevention programs include a wide range of activities or interventions aimed at preventing harms from occurring, or reducing risks or threats to health and wellbeing. They target either the entire community, or large subgroups within the community, providing education and awareness⁸.

Targeted prevention

Targeted prevention programs are focused on specific groups of people who will benefit most from the program activities and interventions because they are more at risk than the general population. Targeted prevention may provide education and awareness to prevent harm and to promote wellbeing, or the program may be designed to increase safety and protection to help prevent further harms from occurring.

Situational prevention

Situational prevention programs are designed for specific places that are vulnerable to crime, fire, or other public safety risks. Situational prevention employs specific and site-based techniques and mechanisms that deter crime, or make it more difficult for crimes or other harms to occur¹⁰.



Safety and security don't just happen, they are the result of collective consensus and public investment.



Priorities, Objectives and Actions

At the heart of Halifax's public safety strategy is a focus on building communities where everyone is safe to live, work, learn and play. The strategy's 4 priorities, 16 objectives and 76 actions are designed to promote protective factors and to reduce risk factors. As such the strategic actions apply to individuals, to groups, to social environments (such as workplaces, schools and communities) and to societal norms.

Our strategic framework revolves around acting early and often on the spectrum of intervention and prevention. This approach is driven by the following:

- Risk factors have a cumulative effect. The more risk factors a person must deal with, the more likely it is that he or she will commit a crime, witness a crime or suffer a violent act.
- Early exposure increases risk. The tendency to commit crime is higher among those who have committed a first offence earlier in life and who have committed several crimes during adolescence11.
- Duration of exposure is significant. The longer a person is exposed to risk factors, the higher the likelihood of later committing a crime or being victimized.
- Protective factors offset risks. Protective factors make individuals and communities stronger, more resilient and better able to cope with risk factors.



4 PRIORITIES 16 OBJECTIVES 76 ACTIONS

Halifax's public safety strategy addresses a broad range of risk and protective factors from parenting, to housing and food security, to social isolation and exclusion, to educational attainment and workforce attachment. The strategy calls on the municipality and stakeholders to adopt prevention-focused tactics to improve resident resilience, make places safer and strengthen community cohesion. Improving public safety will require a collective effort to improve the safety and security of all residents.

Our strategic approach starts with the general population, but does not neglect those at elevated risk, or those who have already suffered victimization or offended. Halifax's commitment to public safety must be inclusive and recognize that intervention needs to be tailored to residents' needs whatever stage in life they may be at and whatever their degree of safety and security.

Strategic priorities



BUILD RESIDENT RESILIENCE

- 1.1 Connect residents to quality jobs
- 1.2 Help children and youth succeed at school
- 1.3 Improve residents' mental health
- 1.4 Build child and youth resilience



ENSURE SAFE PLACES

- 2.1 Preserve and grow the supply of affordable and emergency housing
- 2.2 Enhance access to arts, culture, recreation and natural assets
- 2.3 Improve mobility so that people can learn, play and work more effectively
- 2.4 Make places and spaces safe and beautiful



STRENGTHEN COMMUNITIES

- 3.1 Support residents in parenting and mentorship
- 3.2 Improve access to healthy, affordable food
- 3.3 Make programs, services and facilities more inclusive
- 3.4 Enhance community cohesion and engagement



PREVENT AND REDUCE CRIME

- 4.1 Decrease violent crime and criminal involvement
- 4.2 Divert and reintegrate offenders
- 4.3 Reduce the availability and harmful use of alcohol and drugs
- 4.4 Decrease inter-personal violence, abuse and neglect



Prepare and prevent, don't repair and repent. ~ Author Unknown



Accountability and capacity to act

A strategic approach to public safety requires thinking about what we want to accomplish and whether we are well positioned to accomplish those goals. To do that, we must think about accountability (legislative mandate) and capacity to act (resources, knowledge, skills). In developing Halifax's public safety strategy, emphasis has been put on those areas where the municipality has both accountability and capacity to act to improve public safety. Halifax's public safety strategy, however, acknowledges that safety and security is not the sole responsibility of municipal government. For any given public safety issue or scenario, the municipality may have a primary, shared or complementary role to play¹².



Primary

Municipality has a primary responsibility and, as a stakeholder, has a central role.

- · High accountability
- · Strong capacity
- Significant municipal role required to achieve community goal(s)



Shared

Municipality is one of a few or many responsible stakeholders.

- Accountable for some aspects
- Some capacity
- Moderate municipal role required to achieve community goal(s)



Complementary

Other stakeholders share most responsibility. Municipality plays a supporting role

- No formal mandate
- Limited capacity
- Small municipal role required to achieve community goal(s)

Legend





Municipal role 🛕 Stakeholder role



When kids flourish, crime doesn't



~ Canadian Council on Social Development

Municipal roles

Within these three levels of responsibility (primary, shared, complimentary) the municipality can play multiple roles. The municipality may act in one or more of these roles at a given time and can coordinate roles. Halifax's public safety strategy calls for municipal involvement in a variety of roles across the spectrum of public safety promotion and crime prevention.

Provider: Provide services directly to our clients.

Planner/Regulator: Develop plans, policies and regulations that affect municipal actions and the actions of others.

Capacity builder: Improve the ability of other organizations to deliver and partner on shared goals.

Convener: Draw people and organizations together to explore, strategize and work through opportunities and challenges.

Coordinator: Help individuals and organizations to coordinate initiatives, programs and funding.

Educator: Communicate, support and develop knowledge and understanding.

Funder: Provide funding to other organizations to do their work (using existing funding mechanisms).

Advocate: Influence decisions and policy through an organized effort.



Priority Outcome Teams

Priority Outcome Teams are comprised of staff from relevant Business Units who share responsibility for achieving Regional Council's Priority Outcomes (Economic Development; Governance & Engagement; Healthy, Liveable Communities; Service Delivery; Social Development; and Transportation) for our community. Priority outcome teams were chosen to align staff accountabilities because they are best placed to add value and promote shared responsibility for public safety. The teams have mandates either closely or loosely connected to our strategic actions.

From an operational standpoint, the expectation is that strategic actions (assigned to priority outcome teams in the tables below) will be reflected in relevant business units' practices, policies, performance expectations and business plans. Business units may act as a service provider, a planner, a regulator, a capacity builder, a convener, a coordinator, a funder, an educator or an advocate. These municipal roles are not exclusive – a business unit may take on multiple roles to advance public safety within in their sphere of influence.



Key Stakeholders

For each strategic action key stakeholders have been identified. These stakeholders play a role in how safe and secure residents are and in how safe and secure residents feel. The municipality can not be held accountable for the action or inaction of stakeholders. It can, though, be held accountable for a failure to reach out to stakeholders to move the public safety agenda forward. We can accomplish more by collaborating than we can accomplish by acting alone.

Indicators of success

We have chosen indicators to help track how well we are doing in fostering a safe place to live, work, learn and play. Data may already be collected by the municipality, may be freely available from other organizations, or may need to be developed.

The measures represent a mix of specific and general trend data meant to form a complete public safety picture. Many of the public safety indicators selected measure the personal side of quality of life and personal safety and security.

Indicators have not been assigned to every action identified in the public safety strategy. They do, however, focus attention on the end goal – safe, liveable communities. As we move forward with the strategy's implementation, we may need to develop more, or different, indicators.



A ship in harbor is safe, but that is not what ships are built for.



~ John A Shedd





Priority Objectives	Actions (Years 1-5)	Priority Outcome Team	Key Stakeholders (To be modified as required)	Indicators (Figures in parentheses are baseline values)
	1. Promote municipal job opportunities and volunteer positions to residents, particularly groups at risk of exclusion.	Economic Development	Community at Large / Not-for-Profit Sector	Growth in personal income per capita (2.5% in 2015) Per capita income (\$44,244 in 2017) ¹³
1.1 Connect	2. Expand and enhance work experience, mentorship, and apprenticeship opportunities in municipal services and divisions.	Economic Development	Community at Large / Not-for-Profit Sector	Workforce participation rate for marginalized groups (64.7% in 2011) Youth unemployment
residents to quality jobs	3. Connect local and international graduates, young professionals and immigrants to the labour force.	Economic Development	Post-secondary Institutions / Business Community / Province of NS / Not-for-Profit Sector	(13.2% in 2016) ¹⁴ Overall unemployment (6.2% in 2016) Low-income entry rate18-24-year-olds (8.1% in 2014) ¹⁵ Low-income immobility rate 18-24-year-olds (71% in 2014)
	4. Assess the feasibility of promoting a living wage for all residents. ¹⁶	Economic Development	Business Community / Province of NS / Not-for-Profit Sector / Government of Canada	



More likely to be a victim of violent crime if they have a mental or physical disability.72

Priority Objectives	Actions (Years 1-5)	Priority Outcome Team	Key Stakeholders (To be modified as required)	Indicators (Figures in parentheses are baseline values)
	5. Encourage early literacy and reading readiness.	Social Development	Not-for-Profit Sector / Business Community / Province of NS	Library program attendance (213,968 in 2016) ¹⁷ Access of library
	6. Expand positive school climate efforts, including restorative practices and violence/bullying-prevention initiatives. Social Developme	Social Development	Not-for-Profit Sector / Business Community / Province of NS	online (2,091,678 in 2016) ¹⁸ Post-secondary education attainment (70% in 2011) Student feeling of belonging (90% in 2015) ¹⁹
1.2 Help children and youth succeed at school	7. Promote culturally sensitive opportunities for social support, school connectedness, and youth development.	Social Development	Business Community / Not-for-Profit Sector / Province of NS	Students' comfort with being themselves (84% in 2015) ²⁰ Students scoring below reading
	8. Close the achievement gap between students of different races, ethnicities and socio-economic backgrounds.	Social Development	Province of NS	expectation (African 17% / Aboriginal 8% in 2015) ²¹ Students scoring below math expectation (African 25% / Aboriginal 13% in 2015) ²²
	9. Promote school attendance, lessen suspensions and reduce drop-outs.	Social Development	Province of NS	Priority school students who score below expectation (Reading:15% Math: 23% in 2015) ²³



4X More likely to be a victim of violent crime if engaged in illicit drug use.⁷³



Priority Objectives	Actions (Years 1-5)	Priority Outcome Team	Key Stakeholders (To be modified as required)	Indicators (Figures in parentheses are baseline values)
	10. Adopt an anti-oppression framework that focuses on social inclusion, community engagement and anti-discrimination.	Social Development	Not-for-Profit Sector / Province of NS	
1.3 Improve residents' mental health	11. Deliver municipal programs and services that positively impact the mental health of residents, particularly youth and seniors	Healthy Liveable Communities	Not-for-Profit Sector / Province of NS	Perceived mental health (71.4% in 2014) Suicide Self-inflicted injury
	12. Equip municipal staff to identify and respond to selfabuse and suicidal thoughts.	Healthy Liveable Communities	Not-for-Profit Sector / Province of NS	Mental health service calls
	13. Provide crisis support for children, youth and adults experiencing a mental health crisis.	Healthy Liveable Communities	Not-for-Profit Sector / Province of NS	



More likely to be a victim of **2X** police-reported family violence if female.74



Priority Objectives	Actions (Years 1-5)	Priority Outcome Team	Key Stakeholders (To be modified as required)	Indicators (Figures in parentheses are baseline values)
1.4 Build child and youth resilience	14. Help children/youth develop skills to recognize, avoid and deal with Internet predators and other online dangers.	Healthy Liveable Communities	Not-for-Profit Sector / Province of NS / Business Community	Youth drug offences Bullying Cyber-bullying Under-age drinking Cybercrime victimization
	15. Support children/youth to develop skills to recognize, avoid and deal with bullying and cyber-bullying.	Healthy Liveable Communities	Not-for-Profit Sector / Province of NS	
	16. Help children/youth build confidence, resilience and effective decision-making skills concerning drug and alcohol use.	Healthy Liveable Communities	Not-for-Profit Sector / Province of NS	
	17. Assist youth to develop skills to recognize, avoid and deal with dating violence, gender violence and unhealthy relationships.	Healthy Liveable Communities	Not-for-Profit Sector / Province of NS	
	18. Help children/youth develop skills to recognize, avoid and deal with situations that may put them at risk of sexual abuse.	Healthy Liveable Communities	Not-for-Profit Sector / Province of NS	



More likely to be a victim of violent crime if bisexual or homosexual.⁷⁵



Priority Objectives	Actions (Years 1-5)	Priority Outcome Team	Key Stakeholders (To be modified as required)	Indicators (Figures in parentheses are baseline values)
2.1 Preserve and grow the supply of affordable and emergency housing	19. Retain and grow the supply of non-market housing (public housing, non-profit housing, co-operative housing) and affordable market housing.	Social Development	Province of NS / Business Community / Not-for-Profit Sector / Government of Canada	Chronically or episodically homeless individuals (133 in 2014) ²⁴ Supply of non-market housing (4% in 2015) ²⁵
	20. Provide diverse, barrier-free, affordable, safe housing options to match our demographic profile.	Social Development	Province of NS / Business Community / Not-for-Profit Sector / Government of Canada	Emergency shelter beds (206 in 2015) ²⁶ Households on housing affordability
	21. Ensure the availability of drop-in services and warming/cooling centres for vulnerable, street-involved residents.	Social Development	Province of NS (Community Services / Not-for-Profit Sector	threshold (41,785 in 2011) Households in extreme housing poverty (20,000 in 2011)
	22. Increase the supply of affordable emergency housing and transitional housing.	Social Development	Province of NS / Not-for-Profit Sector / Government of Canada	Public housing units (4,122 in 2015) ²⁷ Rent supplement housing units (500 in 2015) ²⁸
	23. Enforce residential occupancy standards and hold landlords accountable for sub-standard housing.	Social Development	Province of NS	Cooperative housing units (1,004 in 2015) ²⁹ Waiting list for subsidized housing (2,200 in 2015) ³⁰
	24. Monitor emerging homelessness trends and support initiatives to address chronic and episodic homelessness.	Social Development	Province of NS / Not-for-Profit Sector / Government of Canada	Housing First capacity (60 in 2017) ³¹ Residential occupancy inspection (686 in 2016) ³²

1 in 4 Violent crime incidents happen at the victim's workplace.⁷⁶



Priority Objectives	Actions (Years 1-5)	Priority Outcome Team	Key Stakeholders (To be modified as required)	Indicators (Figures in parentheses are baseline values)
	25. Ensure that children/youth have inviting, safe places to be during non-school hours.	Healthy Liveable Communities	Not-for-Profit Sector / Community at Large	
	26. Enhance access to existing, arts, cultural and recreational facilities and programming.	Economic Development	Not-for-Profit Sector / Community at Large / Province of NS	In-person library usage (3,637,816 in 2016) ³⁴ Outdoor recreation
2.2 Enhance	27. Facilitate and fund community festivals and events that reflect Halifax's diversity.	Economic Development	Not-for-Profit Sector / Community at Large	facility satisfaction (6.8 in 2017) ³⁵ Indoor recreation
access to arts, culture, recreation and natural assets	28. Improve public access to lakes, coastal areas, beaches and water routes and trails. Healthy Liveable Communities	Healthy Liveable Communities	Province of NS / Government of Canada	facility satisfaction (6.8 in 2017) ³⁶ Arts and cultural events satisfaction (6.8 in 2017)
	29. Preserve and create urban green space and urban outdoor gathering places.	Social Development	Not-for-Profit Sector / Community at Large	Perceived physical health (61.5% in 2014) Active lifestyles (56% in 2014) Tree canopy cover
	30. Locate and design parks and open spaces to connect with complete streets, greenways, active transportation routes and other networks.	Social Development	Not-for-Profit Sector / Community at Large	



2X More likely to be a victim of violent crime if engaged in binge drinking.⁷⁷



Priority Objectives	Actions (Years 1-5)	Priority Outcome Team	Key Stakeholders (To be modified as required)	Indicators (Figures in parentheses are baseline values)
2.3 Improve mobility so that	31. Continue to enhance public transit connections to municipal programs, facilities and places of employment.	Transportation	Community at Large	Walk or bicycle to work (9.7% in 2011) Transit hours of service (878,500 in 2016)
	32. Ensure that our transportation network provides safe, inclusive mobility for all users, including transit riders/operators, pedestrians, cyclists, and motorists.	Transportation	Community at Large / Province of NS	Feel safe taking public transit after 10 p.m. (45% in 2017) ⁴⁸ Transit ridership (19,491,822 in 2015)
people can learn, play and work more effectively	33. Connect more people by foot and bicycle to major destinations through key corridor links within and between major settlement areas.	Economic Development	Community at Large	Traffic collisions (8,562 in 2016) Traffic injuries (786 in 2016) Traffic fatalities (7 in 2016) Traffic criminal (2,558 in 2016) Commute time home-to-work (6.6 in 2017) ⁴⁹



More likely to be a victim of crime if there is a history of homelessness.⁷⁸



Priority Objectives	Actions (Years 1-5)	Priority Outcome Team	Key Stakeholders (To be modified as required)	Indicators (Figures in parentheses are baseline values)
	34. Shut down residential and commercial buildings regularly used for illegal activities.	Healthy Liveable Communities	Province of NS	Total crime severity index (62.8 in 2015) ³⁷
	35. Improve streetscape and park lighting.	Transportation	Province of NS	Feel safe in their own neighbourhood (80% in 2017) ³⁸
2.4 Make spaces and places beautiful	36. Design built spaces to ensure legitimate users can observe and monitor activities around them (natural surveillance and natural access control).	Social Development	Business Community / Community at Large	Feel safe walking downtown alone at night (40% in 2017) ³⁹ Avoid areas in Halifax for safety reasons (75% in 2017) ⁴⁰
	37. Promote community policing and police partnerships with community safety networks and organizations.	Healthy Liveable Communities	Not-for-Profit Sector / Business Community / Community at Large	Property crime (9,699 in 2016) ⁴¹ Break-and-enter (1,012 in 2016) ⁴²
	38. Conduct regular community safety audits and implement a tracking system for community safety audits.	Healthy Liveable Communities	Province of NS / Government of Canada / Business Community / Community at Large	Robbery (177 in 2016) ⁴³ Unsightly property complaints (2,607 in 2016) ⁴⁴
	39. Enhance maintenance of the built environment and address derelict and distressed properties	Social Development	Province of NS / Government of Canada / Business Community / Community at Large	Dangerous property complaints (119 in 2016) ⁴⁵ Incidents of graffiti reported by public (121 in 2016) ⁴⁶ Graffiti tags removed (9,372 in 2016) ⁴⁷



More likely to be sexually assaulted if an aboriginal woman.⁷⁹



Priority Objectives	Actions (Years 1-5)	Priority Outcome Team	Key Stakeholders (To be modified as required)	Indicators (Figures in parentheses are baseline values)
3.1 Support residents in parenting and mentorship	40. Facilitate parental education focused on building existing parenting skills and promoting positive interactions with, and behaviour toward, children.	Social Development	Community at Large / Not-for-Profit Sector / Province of NS	Contact between youth and parents Parenting focused home visitations Access to mentor
	41. Support mentoring of children and youths, particularly at-risk individuals.	Social Development	Not-for-Profit Sector / Province of NS	Family resource centres Good place to
	42. Facilitate tailored, parenting-focused home visitation programs.	Social Development	Province of NS	raise a family (7.8 in 2017) Police-reported family violence against children and youth (138 in 2015) ⁶⁰
	43. Expand the availability and accessibility of family resource centres.	Social Development	Not-for-Profit Sector / Province of NS	

1 in 4 Violent crime victims take time off from their daily activities to recover.80

1 in 3 Violent crime and non-violent crime incidents come to the attention of police.81

Priority Objectives	Actions (Years 1-5)	Priority Outcome Team	Key Stakeholders (To be modified as required)	Indicators (Figures in parentheses are baseline values)
	44. Encourage urban agriculture, including edible landscaping, community gardening, green rooftops and farmers' markets.	Healthy Liveable Communities	Business Community / Community at Large / Not-for-Profit Sector	Children who live in food insecure households (22% in 2014) ⁵⁰ Food insecure households (15.1% in 2014) ⁵¹
	45. Incorporate food production and food access into the design of municipal programs, facilities and parks/open-spaces	Healthy Liveable Communities	Community at Large / Not-for-Profit Sector	Households experiencing severe food insecurity (3.8% in 2014) ⁵² 14,800
3.2 Improve access to healthy, affordable food	46. Help local food banks to offer healthy, fresh, culturally appropriate foods and food for special diets.	Healthy Liveable Communities	Community at Large / Not-for-Profit Sector	Households experiencing moderate food insecurity (6.0% in 2014) ⁵³ Households experiencing marginal food insecurity (5.6% in 2014) ⁵⁴ Households on social assistance experiencing food insecurity (82.1% in 2014) ⁵⁵ Growth in consumer price index (0.5% in 2015) Low-income threshold market basket measure (\$36,852 in 2013)
	47. Support student nutrition programs that provide nutritious meals to children and youth.	Healthy Liveable Communities	Province of NS / Government of Canada	

1 in 3 Children suffer physical or sexual abuse before the age of 15.82



Priority Objectives	Actions (Years 1-5)	Priority Outcome Team	Key Stakeholders (To be modified as required)	Indicators (Figures in parentheses are baseline values)
3.3 Make	48. Ensure user fees for municipal programs and services do not create barriers for low-income residents.	Service Delivery	Community at Large	
programs, services and facilities	49. Deliver municipal programs and services in an inclusive and age-friendly manner.	Service Delivery	Community at Large	Low Income Transit Passes 1000 issued 2017
more inclusive	50. Provide barrier-free access to public places, outdoor spaces, municipal buildings and public transit.	Service Delivery	Community at Large / Province of NS	

1 in 10 Adults abused during childhood report a mental health limitation.83

1 in 7

Victims of violent crime experience post-traumatic stress disorder symptoms.⁸⁴

Priority Objectives	Actions (Years 1-5)	Priority Outcome Team	Key Stakeholders (To be modified as required)	Indicators (Figures in parentheses are baseline values)
	51.Ensure municipally owned/ operated spaces and facilities are available for community agencies to deliver relevant programs and services.	Healthy Liveable Communities	Community at Large / Not-for- Profit Sector	Social support network size Charitable contributions Volunteerism
	52. Provide community development training for residents to build local capacity.	Social Development	Community at Large / Not-for- Profit Sector	
3.4 Enhance community cohesion and	53. Expand opportunities for citizen engagement, consultation and participation on decision-making bodies	Governance/ Engagement	Community at Large / Not-for- Profit Sector	Federal voter turnout (72.6% in 2015) ⁵⁶ Municipal voter turnout (31.8% in 2016) ⁵⁷
engagement	54. Support community hubs for co-located and coordinated community services (arts hubs, youth hubs, health hubs, cultural hubs, etc.).	Social Development	Community at Large / Not-for- Profit Sector / Business Community	Welcoming neighbourhoods (7.1 in 2016) ⁵⁸ Opportunities to get involved in
	55. Foster positive interactions between residents and police, particularly in communities where there is mistrust or lack of respect for police.	Healthy Liveable Communities	Province of NS / Community at Large	community (7.0 in 2016) ⁵⁹



2X More likely to be victimized as an adult if victimized during childhood.85



Priority Objectives	Actions (Years 1-5)	Priority Outcome Team	Key Stakeholders (To be modified as required)	Indicators (Figures in parentheses are baseline values)	
	56. Shut down or suppress the illegal secondary market in firearms.	Healthy Liveable Communities	Province of NS	Guns surrendered to police (152 in 2016) ⁶¹ Violent crime severity index (79.0 in 2015) ⁶²	
	57. Reduce the likelihood of firearms being stolen from a legal owner or legal owners diverting a firearm to an unauthorized user.	Healthy Liveable Communities	Province of NS / Government of Canada		
4.1 Decrease violent crime	58. Encourage safe gun storage in the home, including storing guns unloaded and away from ammunition.	Healthy Liveable Communities	Province of NS / Government of Canada	Homicides (12 in 2016) ⁶³ Attempted Murder	
and criminal involvement	59. Support youth-at-risk to avoid, or disengage from, criminal involvement.	Healthy Liveable Communities	Province of NS / Community at Large / Not-for-Profit Sector	Attempted Murder (13 in 2016) ⁶⁴ Assaults (2,286 in 2016) ⁶⁵ Offensive weapons (254 in 2016) ⁶⁶ Youth-at-risk in diversionary	
	60. Provide counselling and support to communities in the immediate aftermath of violent crimes.	Healthy Liveable Communities	Province of NS / Community at Large / Not-for-Profit Sector		
	61. Target hotspots to disrupt criminal activity.	Healthy Liveable Communities	Province of NS / Government of Canada	programs (138 in 2017)	

Child maltreatment cases come to the 1 in 10 attention of police or child protective services.86

Priority Objectives	Actions (Years 1-5)	Priority Outcome Team	Key Stakeholders (To be modified as required)	Indicators (Figures in parentheses are baseline values)
	62. Support responses to crime that focus on restoring the losses suffered by victims and communities and holding offenders accountable.	Healthy Liveable Communities	Not-for-Profit Sector / Province of NS / Government of Canada	
4.2 Divert and reintegrate offenders	63. Increase the availability and awareness of services for perpetrators (such as advocacy, support, accommodation, skill development and counselling).	Healthy Liveable Communities	Not-for-Profit Sector / Province of NS /Government of Canada	TBD
	64. Augment exit planning for youths and adults leaving custodial institutions.	Healthy Live- able Communities	Not-for-Profit Sector / Province of NS / Government of Canada	



More likely to be a victim of violent crime in a neighbourhood with social disorder.87



Priority Objectives	Actions (Years 1-5)	Priority Outcome Team	Key Stakeholders (To be modified as required)	Indicators (Figures in parentheses are baseline values)
4.3 Reduce the availability and harmful use of alcohol and drugs	65. Promote responsible attitudes to alcohol to curb harmful patterns of drinking.	Healthy Liveable Communities	Province of NS / Post-Secondary Institutions	Liquor offences (1,795 in 2016) ⁶⁷ Drug offences (1,033 in 2016) ⁶⁸ Liquor license violations (6 in 2017)
	66. Address underage drinking, fake ID, violence, vandalism and sexual acts connected to licensed establishments.	Healthy Liveable Communities	Province of NS / Business Community / Post-Secondary Institutions	
	67. Reduce youth exposure to alcohol promotion in municipally owned and/or operated facilities and at municipal events.	Healthy Liveable Communities	Province of NS / Business Community / Not-for-Profit Sector	
	68. Intervene at early contact points with health, criminal justice and social care services to prevent escalation of drug use.	Healthy Liveable Communities	Province of NS / Not-for-Profit Sector	
	69. Suppress existing and emerging markets of dependence-inducing drugs.	Healthy Liveable Communities	Province of NS	
	70. Improve drug users' access to treatment and harm reduction support (particularly entrenched, long-term opiate users).	Healthy Liveable Communities	Province of NS / Not-for-Profit Sector	

1 in 20 Incidents of sexual assault come to the attention of police.88

Priority Objectives	Actions (Years 1-5)	Priority Outcome Team	Key Stakeholders (To be modified as required)	Indicators (Figures in parentheses are baseline values)
4.4 Decrease inter- personal violence, abuse and neglect	71. Facilitate services and supports for gendered violence survivors and perpetrators that are flexible, responsive, and timely.	Healthy Liveable Communities	Province of NS / Not-for-Profit Sector	
	72. Equip municipal staff to identify and respond to interpersonal violence, abuse and neglect.	Healthy Liveable Communities	Not-for-Profit Sector	Person crimes (2,532 in 2016) ⁶⁹
	73. Identify and reduce barriers to reporting interpersonal violence, abuse and neglect and enhance survivors' access to the justice system.	Healthy Liveable Communities	Province of NS / Not-for-Profit Sector	Sexual assaults reported to police Individuals helped by victim services
	74. Work to change environmental factors and social norms known to contribute to gendered violence (sexism, media and marketing practices, technology, harmful use of alcohol, etc.).	Social Development	Community at Large / Province of NS / Post-Secondary Institutions	Abuse cases reported to police Domestic violence reported to police (246 in 2016) Domestic violence charges laid (86 in 2017) ⁷⁰ Domestic violence high-risk cases (21 in 2017) ⁷¹
	75. Support initiatives that encourage bystanders to act to prevent gendered violence, abuse and neglect.	Healthy Liveable Communities	Community at Large / Province of NS / Post- Secondary Institutions / Business Community	
	76. Employ victim centred approaches to the sexual exploitation of youth and children and facilitate exit strategies for victims of the sex trade and human trafficking.	Healthy Liveable Communities	Province of NS / Not-for-Profit Sector	

Endnotes

¹Violence and Public Safety in the Halifax Regional Municipality: A Report to the Mayor as a Result of the Roundtable.

²Halifax Regional Municipality Public Safety Strategic Plan – Partnering for Public Strategy 2011.

³Mayor and Council Review of the Task Force on Violence and Public Safety – Roundtable Review 2014.

⁴Excerpted from the National Municipal Network on Crime Prevention

Background and Reference Document.

⁵This four-stage public safety framework is based on the work of the Ontario Working Group on Collaborative, Risk driven Community Safety | Ontario Association of Chiefs of Police. See New Directions in Community Safety: Consolidating Lessons Learned about Risk and Collaboration (2014)

⁶Source: Public Safety Canada Glossary of Key Terms in Crime Prevention.

⁷Source: Public Safety Canada Glossary of Key Terms in Crime Prevention.

⁸Source: Surrey Public Safety Strategy

⁹Source: Surrey Public Safety Strategy

¹⁰Source: Surrey Public Safety Strategy

11Chronic offenders have been shown to not only present multiple risk factors but also to lack protective factors such as attachment to the family, school or the community.

¹²This overview of municipal capacity to act and municipal roles is drawn from the City of Red Deer's Social Policy Framework, 2015.

¹³Source: Statistics Canada – Taxfiler data

¹⁴Source: Statistics Canada – Labour Force Survey.

¹⁵Source: Statistics Canada – Taxfiler data

¹⁶See http://housingandhomelessness.ca/wp-content/uploads/2017/01/Halifax-Living-Wage-2015.pdf

¹⁷Source: Halifax Public Libraries

¹⁸Source: Halifax Public Libraries

¹⁹Source: Halifax Regional School Board – HRSB Getting to Great Survey 2015

²⁰Source: Halifax Regional School Board – HRSB Getting to Great Survey 2015

²¹Source: Halifax Regional School Board General Fund Business Plan and Budget (2016/17)

²²Source: Halifax Regional School Board General Fund Business Plan and Budget (2016/17)

²³Source: Halifax Regional School Board General Fund Business Plan and Budget (2016/17)

²⁴Source: Housing and Homelessness Partnership.

²⁵Non-market housing as a percentage of total households in the municipality.

²⁶Source: Halifax Housing Needs Assessment SHS Consulting (2015).

²⁷Source: Halifax Housing Needs Assessment SHS Consulting (2015).

²⁸Source: Halifax Housing Needs Assessment SHS Consulting (2015).

²⁹Source: Halifax Housing Needs Assessment SHS Consulting (2015).

³⁰Source: Halifax Housing Needs Assessment SHS Consulting (2015).

³¹Source: Housing and Homelessness Partnership.

32 Source: Planning and Development

³³Source: Halifax Public Libraries

³⁴Source: MQO Research – City Matters Survey 2017 ³⁵Source: MQO Research – City Matters Survey 2017

³⁶Source: MQO Research – City Matters Survey 2017

³⁷Source: Statistics Canada – Crime Severity Index

³⁸Source: MQO Research – City Matters Survey 2017

³⁹Source: MQO Research – City Matters Survey 2017

⁴⁰Source: MQO Research – City Matters Survey 2017

⁴¹Source: Halifax Regional Police

⁴²Source Halifax Regional Police/RCMP

⁴³Source Halifax Regional Police/RCMP

⁴⁴Source: Planning and Development

⁴⁵Source: Planning and Development

⁴⁶Source: Transportation and Public Works

⁴⁷Source: Transportation and Public Works

⁴⁸Source: MQO Research – City Matters Survey 2017

⁴⁹Source: MQO Research – City Matters Survey 2017

⁵⁰Source: Statistics Canada, Canadian Community Health Survey (2014)

```
<sup>52</sup>Source: Statistics Canada, Canadian Community Health Survey (2014)
53 Source: Statistics Canada, Canadian Community Health Survey (2014)
<sup>54</sup>Source: Statistics Canada, Canadian Community Health Survey (2014)
<sup>55</sup>Source: Statistics Canada, Canadian Community Health Survey (2014)
<sup>56</sup>Source: Elections Canada – Results by riding data
<sup>57</sup>Source: The Chronicle Herald and others
58 Source: MQO Research - City Matters Survey 2017
<sup>59</sup>Source: MQO Research – City Matters Survey 2017
<sup>60</sup>Source: Statistics Canada, Family violence in Canada: A statistical profile, 2015
<sup>61</sup>Source: Halifax Regional Police/RCMP
<sup>62</sup>Source: Statistics Canada – Crime Severity Index
<sup>63</sup>Source: Halifax Regional Police/RCMP
<sup>64</sup>Source: Halifax Regional Police/RCMP
<sup>65</sup>Source: Halifax Regional Police/RCMP
<sup>66</sup>Source: Halifax Regional Police/RCMP
<sup>67</sup>Source: Halifax Regional Police/RCMP
<sup>68</sup>Source: Halifax Regional Police/RCMP
<sup>69</sup>Source: Halifax Regional Police/RCMP
<sup>70</sup>Source: Halifax Regional Police/RCMP
<sup>71</sup>Source: Halifax Regional Police/RCMP
```

⁵¹Source: Statistics Canada, Canadian Community Health Survey (2014)

- ⁷²Source: Statistics Canada Criminal Victimization in Canada (2014) ⁷³Source: Statistics Canada - Criminal Victimization in Canada (2014) ⁷⁴Source: Statistics Canada - Family Violence in Canada a Statistical Profile (2015) ⁷⁵Source: Statistics Canada - Criminal Victimization in Canada (2014) ⁷⁶Source: Statistics Canada - Criminal Victimization in Canada (2014) ⁷⁷Source: Statistics Canada - Criminal Victimization in Canada (2014) 78 Source: Statistics Canada - Criminal Victimization in Canada (2014) ⁷⁹Source: Statistics Canada - Criminal Victimization in Canada (2014) ⁸⁰Source: Statistics Canada - Criminal Victimization in Canada (2014) ⁸¹Source: Statistics Canada - Criminal Victimization in Canada (2014) 82 Source: Statistics Canada - Criminal Victimization in Canada (2014) 83 Source: Statistics Canada - Family Violence in Canada a Statistical Profile (2015) 84 Source: Statistics Canada - Criminal Victimization in Canada (2014) ⁸⁵Source: Statistics Canada - Criminal Victimization in Canada (2014) 86 Source: Statistics Canada - Criminal Victimization in Canada (2014)
- ⁸⁷Source: Statistics Canada Criminal Victimization in Canada (2014) 88 Source: Statistics Canada - Criminal Victimization in Canada (2014)



Acknowledgments

Thank you to the nearly 5,000 individuals and organizations that participated in public safety consultations between 2008 and 2014. Insights gathered through online and telephone surveys, one-on-one interviews and focus groups, led to the recommendations made by Don Clairmont and his collaborators (Kit Waters, Chris Murphy, Verona Singer, Stephen Kimber, Don Spicer, John Peach and Stephen Schneider). Their collective roundtable work served as the foundation for the 2018-2022 Public Safety Strategy. In forging a direction for public safety, advice and input from municipal staff played a key role in strengthening the renewed strategy.

The Halifax Regional Municipality would also like to acknowledge individuals in other regions who have blazed a path in the design and delivery of comprehensive community safety strategies. Their pioneering efforts have helped shape the public safety landscape across Canada and influenced Halifax's strategy. We owe thanks to Surrey, Red Deer, Ottawa and Toronto for allowing Halifax to adopt concepts and models from their public safety strategies. A debt of gratitude is also owed to the Canadian Municipal Network on Crime Prevention (CMNCP), which has been invaluable in offering guidance and support as Halifax's renewed public safety strategy was completed.



Safety doesn't happen by accident ~ Author Unknown







