Item 10.1.1



ARCHITECTURE + DESIGN DRAWING INSPIRATION

358-364 PORTLAND ST. REZONING/DEVELOPMENT AGREEMENT

CASE 21880 PUBLIC HEARING

2020.06.30



LMNO PROPERTIES





DRAWING INSPIRATION



LMNO PROPERTIES

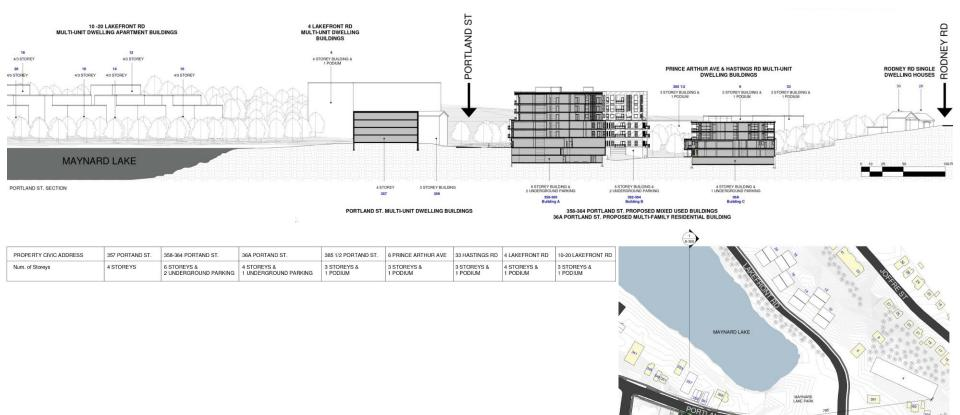
<complex-block></complex-block>			
			BUIL
			Num
	MAYNARD LAKE		Unde Parki
			Outde Spac
FOSTON ST PORTAND ST <th></th> <td></td> <td>Com</td>			Com
FOSTON ST FORTUND ST <th></th> <td></td> <td>Resid</td>			Resid
FOSTON ST PORTAND ST I Ber I Ber I Ber			Bach
Thore the law of the l	FOSTON ST		1 Bec
Thore the plane of		70 200	1 Bec
Thore the plane of	Ald controls	374	2 Bec
TNORTH DETAILED SITE PLAN			2 Bec
Thore the provide of the provide o			Comi Squa
TNORTH DETAILED SITE PLAN			Interi Spac Foota
DETAILED SITE PLAN	4		Build Squa
DETAILED SITE PLAN			Lots / Foota
	DETAILED SITE PLAN		тоти
			TOT

BUILDINGS	А	В	С
Number of Levels	6	6	4
Underground Parking Spaces	28	43	18
Outdoor Parking Spaces	0	8	99
Commercial Units	3	3	0
Residential Units	37	42	32
Bachelor Units	7	9	2
1 Bedroom Units	11	13	15
1 Bedroom + Den	5	6	7
2 Bedroom Units	13	11	2
2 Bedroom + Den	1	3	6
Commercial Space Square Footage	2951 SF	2958 SF	0
Interior Amenity Space Square Footage	1723 SF	1393 SF	854 SF
Building Gross Square Footage	7567.44 SF	8561.06 SF	7914.42 SF
Lots Area Square Footage	12550.7 SF	14014.6 SF	26307 SF
TOTAL NUM. OF RESIDENTIAL UNITS 111 Units			111 Units
TOTAL NUM. OF PARKING SPACES 106 Space			106 Spaces

PORTLAND ST


NEIGHBORHOOD CONTEXT COMPATIBILITY

T.A. SCOTT ARCHITECTURE + DESIGN DRAWING INSPIRATION

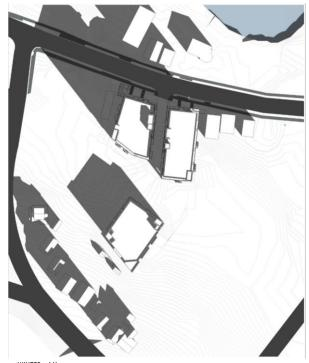


KEY PLAN





LMNO PROPERTIES



WINTER - AM

05

SUN/SHADOW STUDIES

WINTER - NOON

WINTER - PM





NORTH

LMNO PROPERTIES

LANDS	SCAPE	AMENITY	AREA SF
	LANDSCAPING	BUILDING A	
	PLANTING BED ON BUILDING	AMENITY ROOM 1 A 101A	518 SF
\square	BUILDING	AMENITY ROOM 2 A 101B	431 SF
	BUILDING PATIO	GUEST SUITE A 103	774 SF
		Outdoor Patio	300 SF
	BUILDING TERRACE	BUILDING B	
>>	BUILDING BALCONY	AMENITY ROOM 1 B 106A	528 SF
	CONCRETE	AMENITY ROOM 2 B 106B	250 SF
	DRIVEWAY	GUEST SUITE B 108	615 SF
	PARKING	BUILDING C	
0	CONIFER TREE	AMENITY ROOM 1 C 105A	457 SF
0	CONFERTREE	AMENITY ROOM 2 C 105B	397 SF
0	SHRUB PLANTING	Rooftop Patio	760 SF
	PROPERTY LINE	Landscaping	+/- 9000SF

BUILDINGS	А	В	С
Rooftops	6540 SF	7350 SF	6880 SF
Terraces	1215 SF	1516 SF	1266 SF
Balconies	2070 SF	2390 SF	1469 SF
Landscaping	+/-1000 SF	+/- 2000 SF	+/- 6000 SF
Patios	300 SF	0	1060 SF
Exterior Parking	0	1440 SF	1590 SF

06



LMNO PROPERTIES



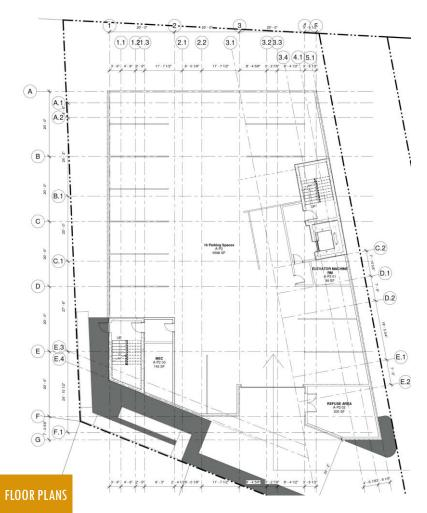


B.F RAMP & WALKWAY



LMNO PROPERTIES – BUILDING A

LEVEL A BASEMENT 2

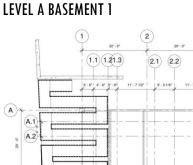


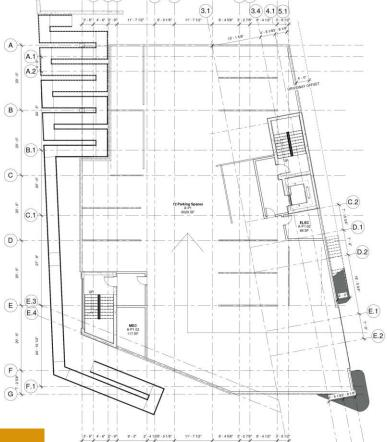
KEY SITE PLAN





LMNO PROPERTIES – BUILDING A





(3

20'-0

3.23.3

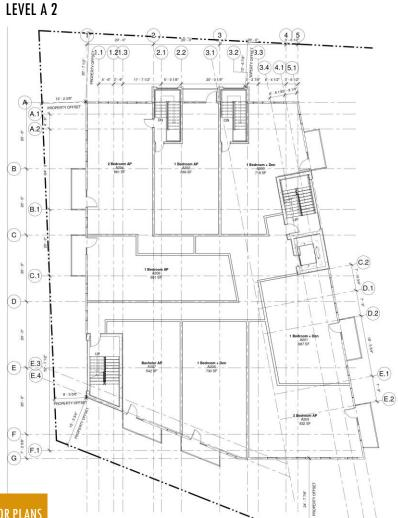
4 5

LEVEL A 1 4 3.2 3.3 3.4 4.1 5.1 1.3 £1.1 A.1 (B)-CU A106 869 SF CU A104 1945 SF CU A102 1037 SF 50. (B.1) (C)-5 8 (C.1) (D)-A100 8 E.3 E.4 (E)-Amenity Roor A101B Amenity Room A101A 518 SF Guest Suite A103 774 SF 0 (F)-G F.1 14.00 4.6183.818

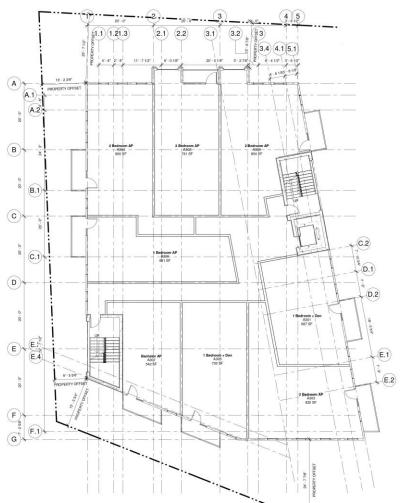
3-6' 4-6' 2-9' 9'-3' 2'-41/23-018' 11'-712 3-455 3-278' 8-41/2'



LMNO PROPERTIES – BUILDING A



LEVEL A 3





4 5

C.2

(D.1)

D.2

18

÷.1

3.4 4.1 5.1

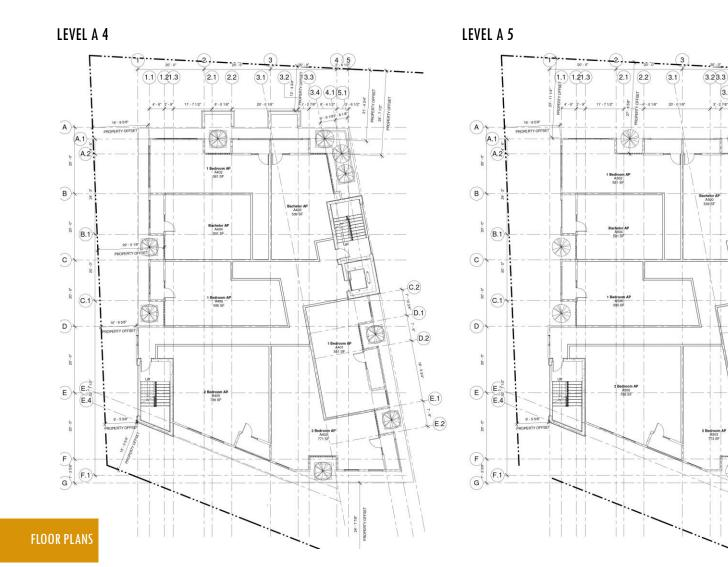
1 Bedroom Al A501

V

3 1/4"

28'-

LMNO PROPERTIES – BUILDING A



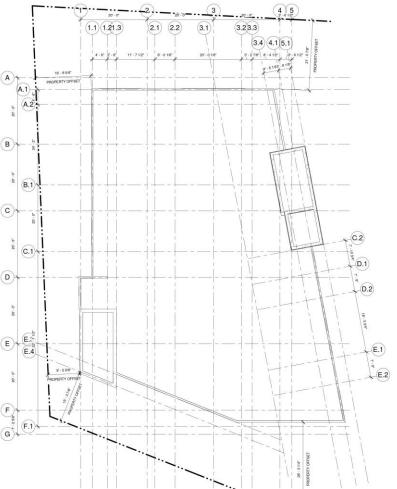
11



LMNO PROPERTIES – BUILDING A



LEVEL A ROOF







LMNO PROPERTIES – BUILDING A





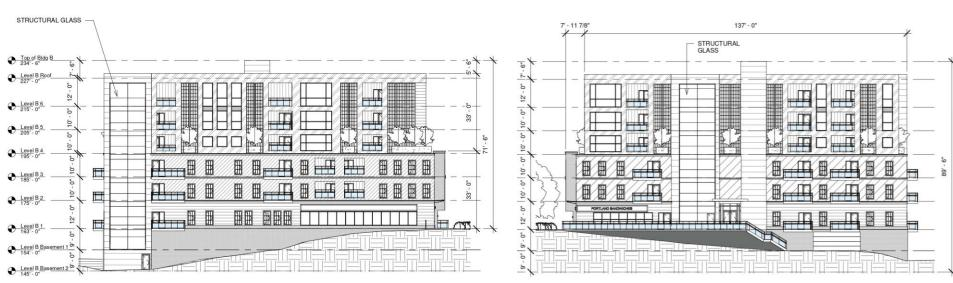


SOUTH ELEVATION



LMNO PROPERTIES – BUILDING A

T.A. SCOTT DRAWING INSPIRATION



EAST ELEVATION



ELEVATIONS


WEST ELEVATION

14



LMNO PROPERTIES – BUILDING B






KEY SITE PLAN

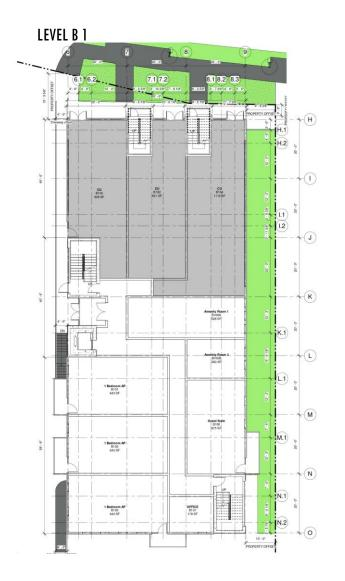




LMNO PROPERTIES – BUILDING B





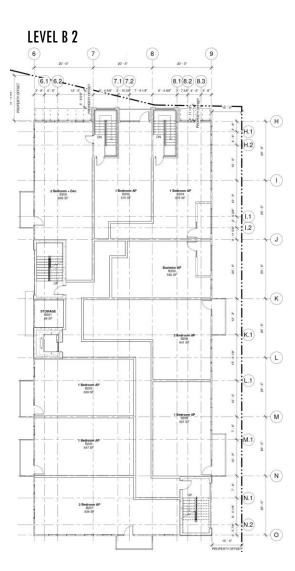


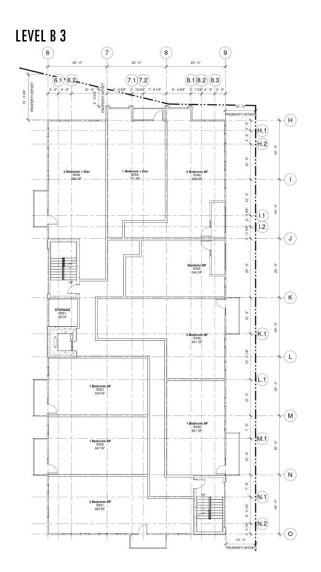




LMNO PROPERTIES – BUILDING B







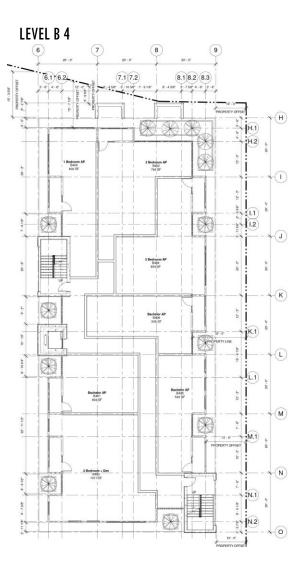
FLOOR PLANS

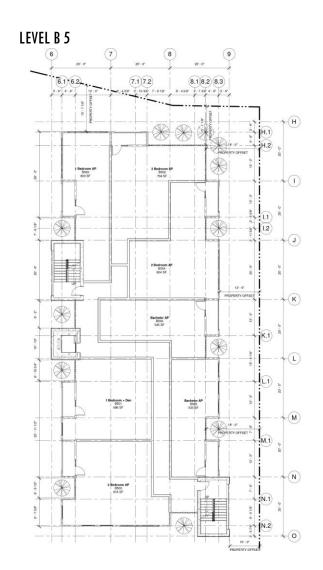
17



LMNO PROPERTIES – BUILDING B

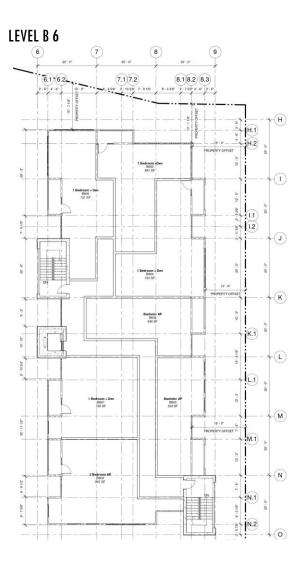









LMNO PROPERTIES – BUILDING B





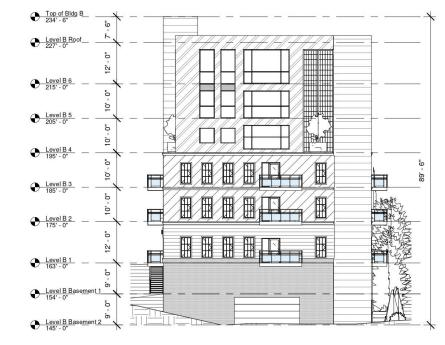


LMNO PROPERTIES – BUILDING B



NORTH ELEVATION

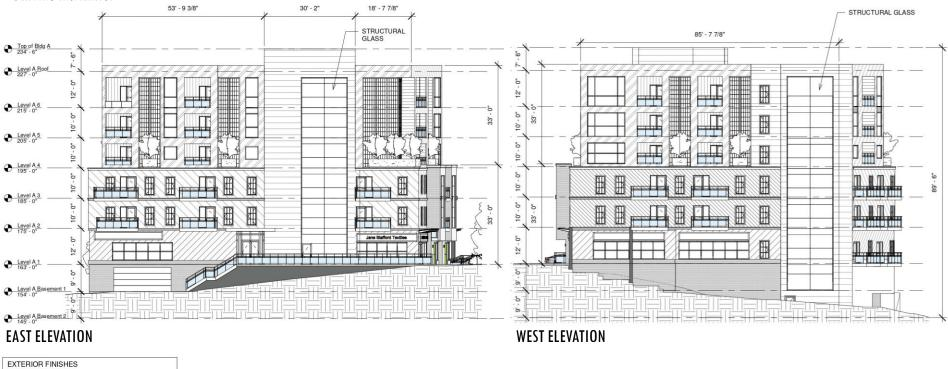
EXTE	RIOR FINISHES
	GREY BRICK
	BLACK CORRUGATED METAL
/	INSUL. METAL PANEL AGWAY - BONE WHITE
$\langle \rangle \rangle$	INSUL METAL PANEL AGWAY - REGRENT GREY
1	INSUL METAL PANEL AGWAY - SLATE BLUE
][]	INSUL METAL PANEL AGWAY - CHARCOAL FUSAIN
	INSUL. METAL PANEL LUX - WOOD GRAINS / SADDLE
	MIX OF INSUL. METAL PANEL LUX - DRIFTWOOD & WHITE OAK
1/	INSUL METAL PANEL PRODEMA - ICE GREY
	KALWALL TRANSLUCENT PANEL - WHITE
//	GLASS
1	GLASS RAILING / PACIFICA GLASS - TINTED BLUE
	GLASS SPANDREL PANEL
	LIME GREEN PAINTED DOORS



SOUTH ELEVATION



LMNO PROPERTIES – BUILDING B











LMNO PROPERTIES – BUILDING C





LMNO PROPERTIES – BUILDING C



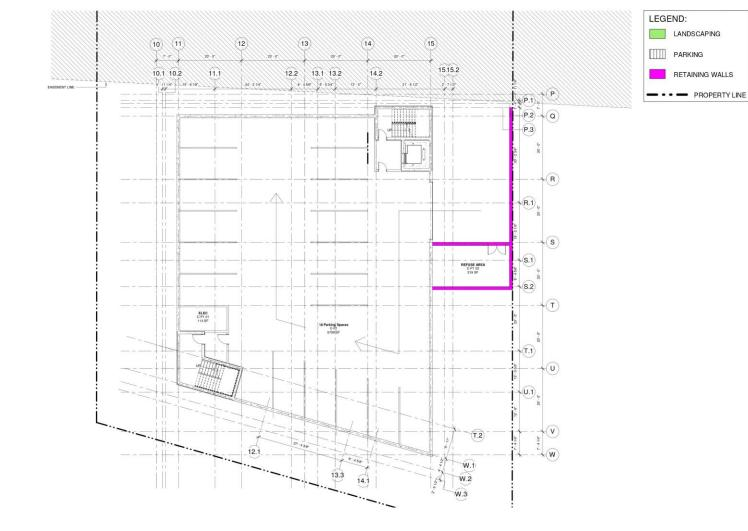


23

SITE PLAN

LMNO PROPERTIES – BUILDING C

LEVEL C BASEMENT 1







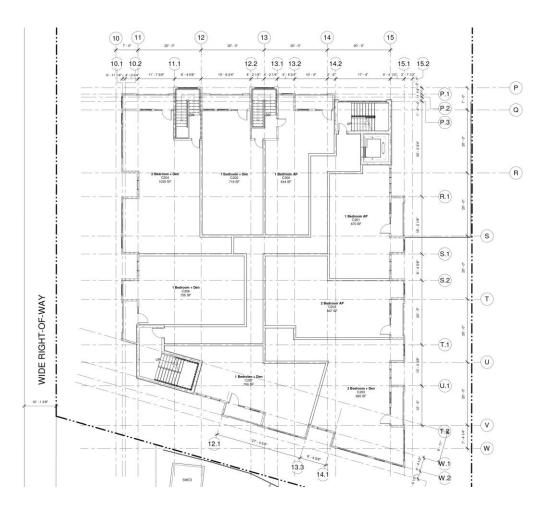
LMNO PROPERTIES – BUILDING C





LMNO PROPERTIES – BUILDING C

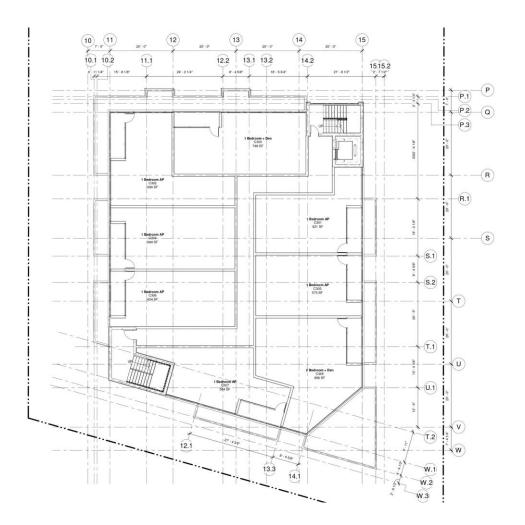
LEVEL C 2





LMNO PROPERTIES – BUILDING C

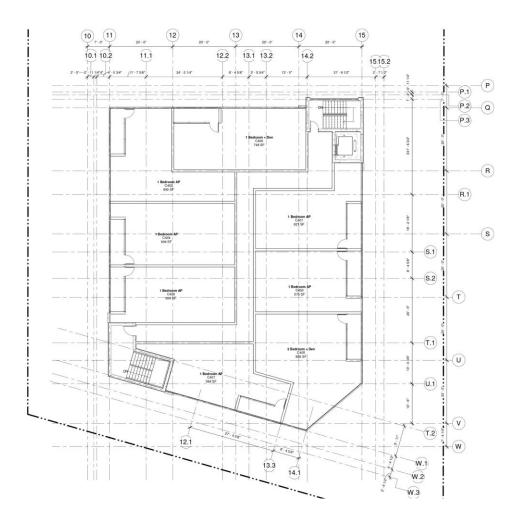
LEVEL C 2





LMNO PROPERTIES – BUILDING C

LEVEL C 3







LMNO PROPERTIES – BUILDING C



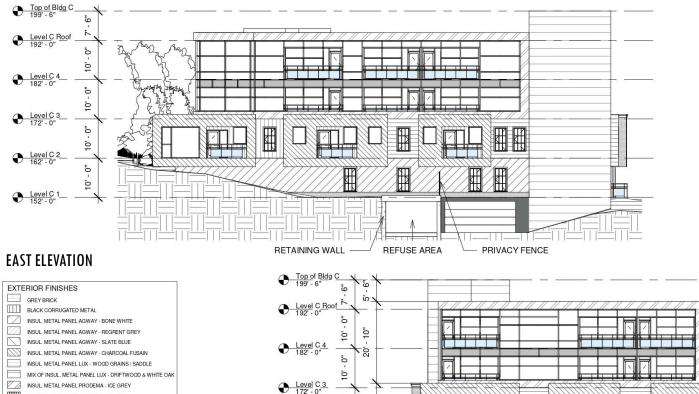
NORTH ELEVATION







LMNO PROPERTIES – BUILDING C

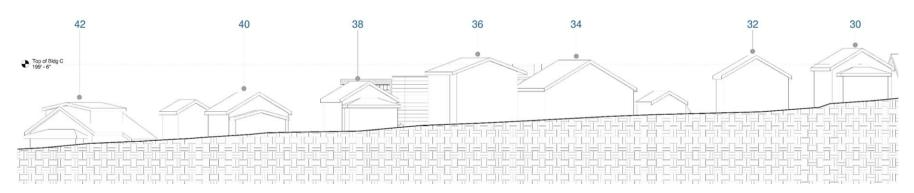




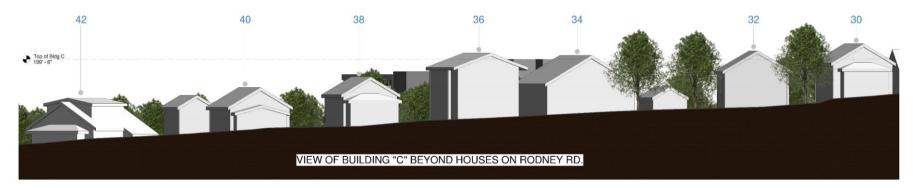




LMNO PROPERTIES – BUILDING C



BUILDING C - RODNEY RD ELEVATION



BUILDING C - RODNEY RD ELEVATION WITH FOLIAGE

RODNEY RD. ELEVATIONS



LMNO PROPERTIES – BUILDING C

Daylight Render



VIEWS FROM RODNEY RD HOUSES COURTYARDS



Night Render

